

Knowles Acoustics 1151 Maplewood Drive Itasca, IL 60143



Knowles Acoustics, a division of Knowles Electronics, LLC.

Revision: A Release Level: ACTIVE Sheet 1 of 10



1. DESCRIPTION AND APPLICATION

1.1 DESCRIPTION

Surface Mount Wide-band Ultrasonic Acoustic Sensor

1.2 APPLICATION

Hand held telecommunication devices, Positioning Sensing, Pneumatic Flow Sensing.

2. PART MARKING

Identification Number Convention

S	1	2	3
	F		-

- 4 5 6 7
- S: Manufacturing Location
 - "S" Knowles Electronics Suzhou Suzhou, China

"No Alpha Character" - Knowles Electronics Itasca, IL USA

"E" - Engineering Samples

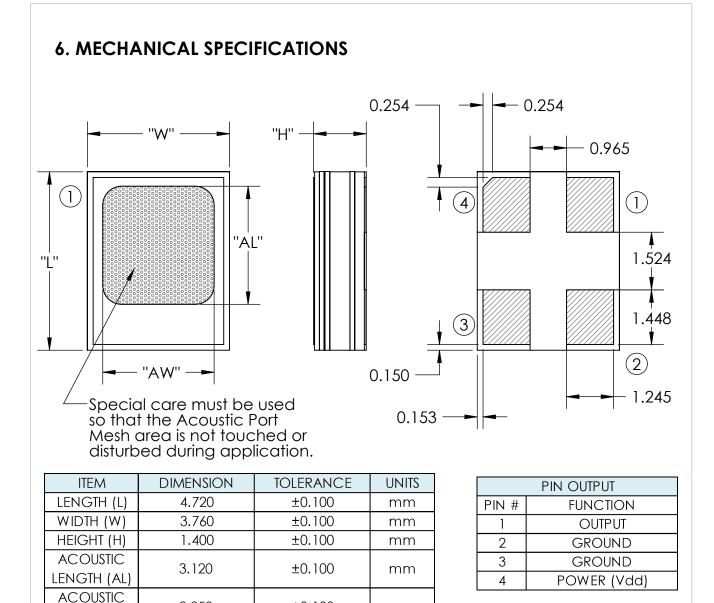
Digits 1-7: Job Identification Number

3. TEMPERATURE RANGE

- 3.1 Operating Temperature Range: -40°C to +100°C
- 3.2 Storage Temperature Range: -40°C to +100°C







Note:

±0.100



WIDTH (AW)

2.950

Dimensions are in milimeters unless otherwise specified.

Tolerance ±0.15mm unless otherwise specified.

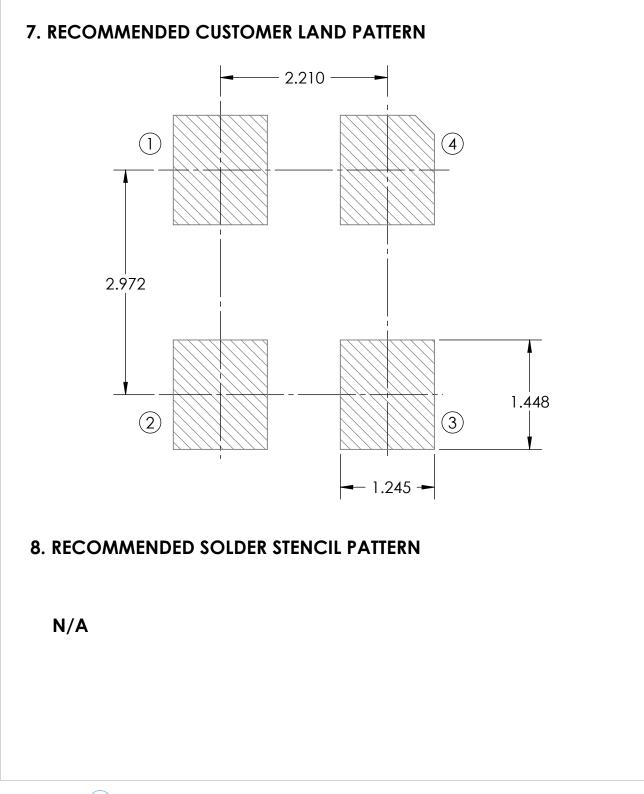


Knowles Acoustics, a division of Knowles Electronics, LLC.

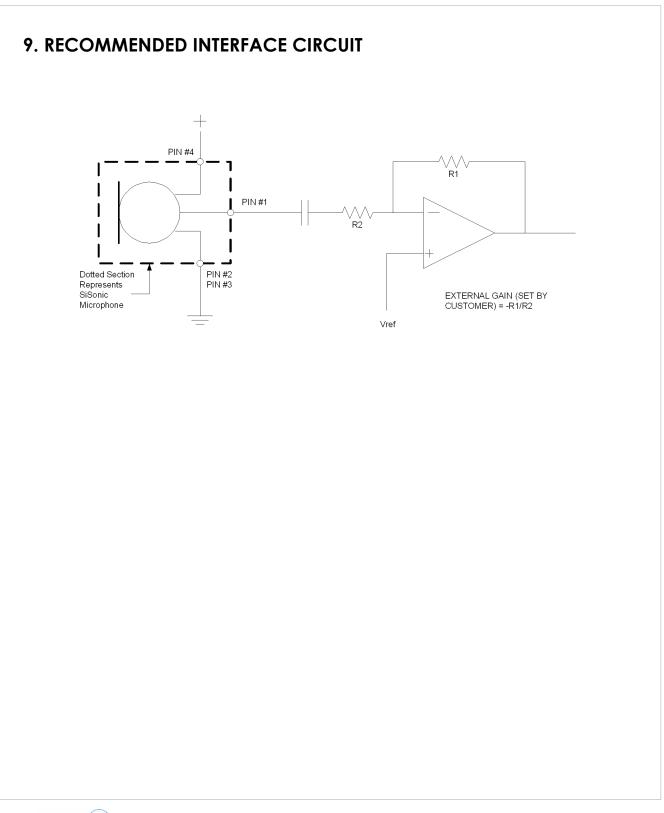
mm

Revision: A Release Level: ACTIVE Sheet 4 of 10



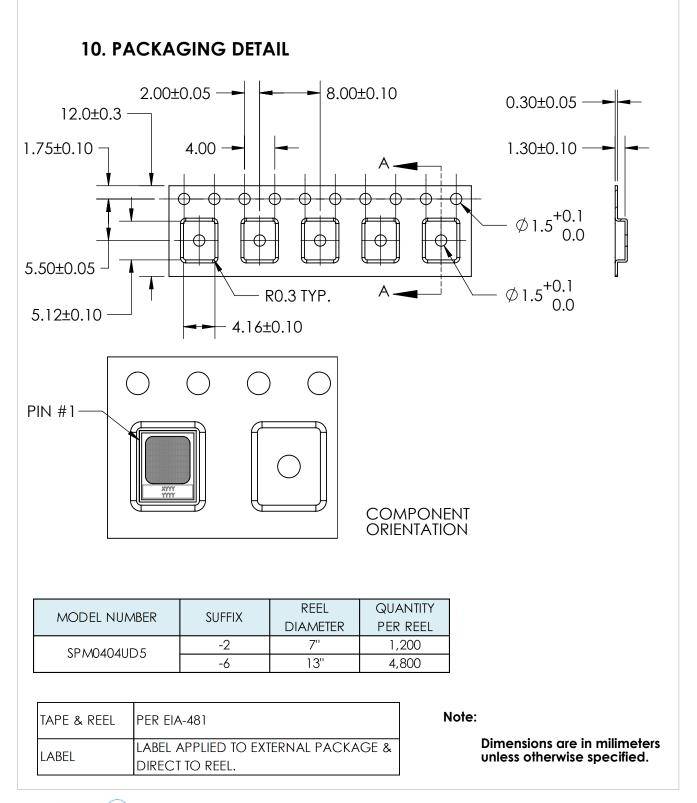












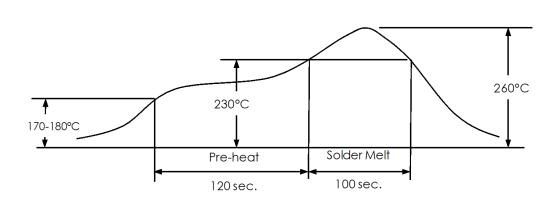


Knowles Acoustics, a division of Knowles Electronics, LLC.

Revision: A Release Level: ACTIVE Sheet 7 of 10



11. SOLDER FLOW PROFILE



Stage	Temperature Profile	Time (maximim)
Pre-heat	170 ~ 180°C	120 sec.
Solder Melt	Above 230°C	100 sec.
Peak	260°C maximum	30 sec.

12. ADDITIONAL NOTES

- (A) Shelf life: Twelve (12) months when devices are to be stored in factory supplied, unopened ESD moisture sensitive bag under maximum environmental conditions of 30°Ċ, 70% R.H.
- MSL (moisture sensitivity level) Class 2a.
- (B) (C) Do not pull a vacuum over port hole of the microphone. Pulling a vacum over the port hole can damage the device.
- Do not board wash after the reflow process. Board washing and cleaning agents (D) can damage the device. Do not expose to ultrasonic processing or cleaning.
- Do not brush board after the reflow process. Brushing the board with/without (E) solvents can damage the device.
- Do not insert any object in port hole of device at any time as this can damage the (F) device.
- (G) Number of reflow - Recommend no more than 3 cycles.



Knowles Acoustics, a division of Knowles Electronics, LLC.



13. RELIABILITY SPECIFICATIONS

Note: After test conditions are performed, the sensitivity of the microphone shall not deviate more than 3dB from its initial value.

Test	Description
Thermal Shock	100 cycles of air-air thermal shock from -40°C to
	+125°C with 15 minute soaks. (ICE 68-2-4)
High Temperature	+105°C environment for 1,000 hours. (ICE 68-2-2 Test
Storage	Ba)
Low Temperature Storage	-40°C environment for 1,000 hours. (ICE 68-2-2 Test Aa)
High Temperature Bias	+105°C environment while under bias for 1,000 hours.
rightemperatore blas	(ICE 68-2-2 Test Ba)
Low Temperature Bias	-40°C environment while under bias for 1,000 hours.
Low lemperature blas	(ICE 68-2-2 Test Aa)
Temperature / Humidity	+85°C/85% R.H. environment while under bias for 1,000
Bias	hours. (JESD22-A101A-B)
	4 cycles lasting 12 minutes from 20 TO 2,000 Hz in X, Y
Vibration	and Z direction with peak acceleration of 20g. (MIL
	883E, Method 2007.2, A)
	3 discharges at +/-8kV direct contact to lid when unit
Electrostatic Discharge	is grounded (IEC 61000-4-2) and 3 discharges at $+/-2kV$
	direct contact to I/O pins. (MIL 883E, Method 3015.7)
Reflow	5 reflow cycles with peak temperature of +260°C.
Mechanical Shock	3 pulses of 10,000g in the X, Y and Z direction. (IEC 68-2-
	27, Test Ea)





14. SPECIFICATION REVISIONS

Revision	Detailed Specification Changes	Date
1	1 Preliminary Specification, DMS	
Α	Initial Release. (DMS, C10109833)	7/20/2009

The information contained in this literature is based on our experience to date and is believed to be reliable and it is subject to change without notice. It is intended as a guide for use by persons having technical skill at their own discretion and risk. We do not guarantee favorable results or assume any liability in connection with its use. Dimensions contained herein are for reference purposes only. For specific dimensional requirements consult factory. This publication is not to be taken as a license to operate under, or recommendation to infringe any existing patents. This supersedes and voids all previous literature.



Knowles Acoustics, a division of Knowles Electronics, LLC.

Revision: A Release Level: ACTIVE Sheet 10 of 10