



2A/40V ULTRA-LOW VF SURFACE MOUNT SCHOTTKY DIODE

These ultra-efficient, low VF Schottky diodes feature high current capability, while housed in a very small SOD-123 Flat Lead package. They are ideal for applications requiring maximum power dissipation per board area.

FEATURES

- PN Guard-Ring Die Construction for Transient Protection
- High Current Capability
- Low V_F for Reduced Forward Conduction Loss
- Lead-Free Plating (100% Matte Tin Finish)



APPLICATIONS

- Mobile Phones and Accessories
- Hand-Held Computers

MARKING CODE: GP

MAXIMUM RATINGS $T_J = 25^{\circ}C$ Unless otherwise noted

Rating	Symbol	Value	Units
Repetitive Peak Reverse Voltage	V _{RRM}	40	V
Continuous Reverse Voltage	V _R	40	V
Continuous Forward Current	I _{F(AV)}	2.0	А
Non-repetitive Peak Forward Current, t = 1sec, Square Wave	I _{FSM}	50	А
Total Power Dissipation (Note 1)	Ptot	550	mW
Operating Junction Temperature Range	Τ _J	-55 to +125	С
Storage Temperature Range	T _{stg}	-55 to +150	С

Note 1. FR-5 Board 1.0 x 0.75 x 0.062 in.

THERMAL CHARACTERISTICS

Characteristic	Symbol	Value	Units
Thermal Resistance, Junction to Ambient	R _{thja}	181	°C/W



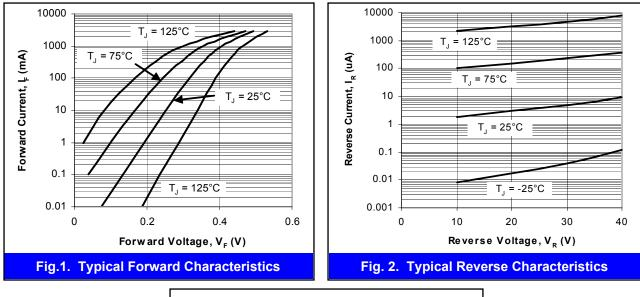
ELECTRICAL CHARACTERISTICS

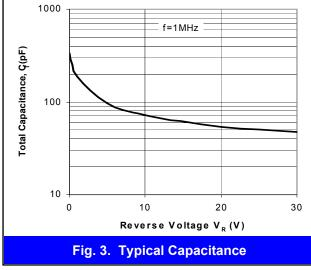
Tj = 25°C Unless otherwise noted

Parameter	Symbol	Conditions	Min	Тур	Max	Units
Breakdown Voltage (Note 1)	V _{BR}	I _{BR} = 0.5mA	40	-	-	V
Forward Voltage (Note 1)	V _F	I _F = 1.0A	-	0.4	0.45	
		I _F = 2.0A	-	0.45	0.50	V
		I _F = 3.0A	-	0.5	0.65	
Reverse Leakage Current (Note 1)	I _R	$V_R = 20V$	-	0.003	0.15	mA
		V _R = 20V T _J =85°C	-	-	18	
		$V_R = 40V$	-	0.01	0.5	
		V _R = 40V T _J =85°C	-	-	25	
Total Capacitance	Ст	10Vdc Bias, f =1 MHz	-	70	-	pF

Note 1. Short duration pulse to avoid self-heating effect.

TYPICAL CHARACTERISTIC CURVES

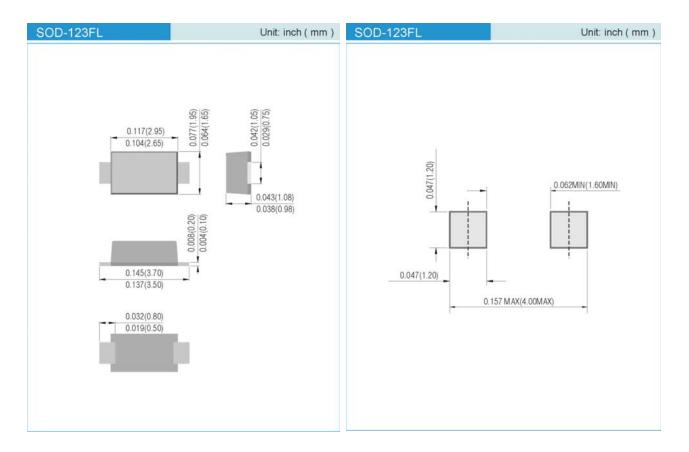








PACKAGE LAYOUT AND SUGGESTED PAD DIMENSIONS



ORDERING INFORMATION

SS2040FL T/R7 - 7 inch reel, 3K units per reel SS2040FL T/R13 - 13 inch reel, 10K units per reel

Copyright PanJit International, Inc 2005

The information presented in this document is believed to be accurate and reliable. The specifications and information herein are subject to change without notice. Pan Jit makes no warranty, representation or guarantee regarding the suitability of its products for any particular purpose. Pan Jit products are not authorized for use in life support devices or systems. Pan Jit does not convey any license under its patent rights of rights of others.